

August '23 Stages

# SRS COWBOYS AUGUST '17 SHOOT ANOTHER LOVELY AUGUST DAY

Ammo: Pistols 10, Rifle 10 Shotgun 4+

Staging: Rifle with 10 rounds held at cowboy port arms. Pistols holstered. Shotgun on table, pointing down range

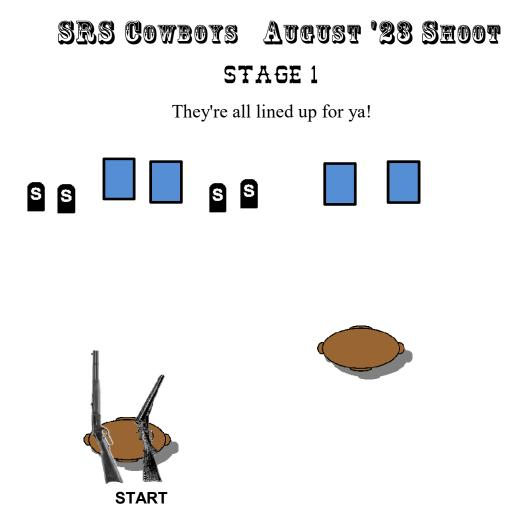
Start: Standing behind the left table.

Procedure: Say, "Not a Good Day to Be Blue!!"

After the beep, with rifle, put 5 rounds on each target. Make rifle safe pointing at side berm.

With shotgun, shoot the 4 knockdown targets. Make safe.

At forward table, with pistols, repeat the rifle instructions.



Staging: Shotgun in both hands, rifle on left table. Pistols holstered.

Start: Standing behind the left table. Shotgun in both hands.


Procedure: Say, "All Lined Up!"

At the beep engage the four shotgun targets.

With rifle, engage the two targets with a progressive sweep starting on either end. Restage rifle safely on either table.

At right table, with pistols engage the targets with the same instructions as the rifle.

Progressive Sweep: 1 on T1, 1 on T2, 3 on T1 & 4 on T2



Staging: Pistols holstered, Rifle and Shotgun on left table.

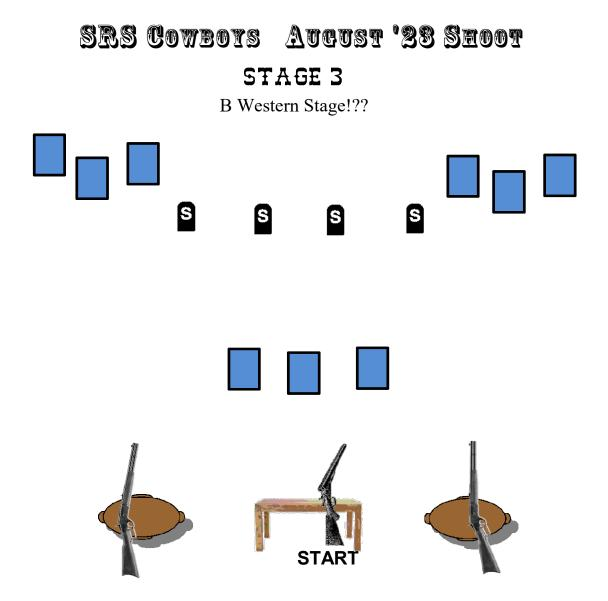
Start: Standing behind the left table. Rifle flat on table, both hands on rifle.

Procedure: Say, "Fer our Lady!"

ATB, with rifle alternate between the two targets, single tapping.

Engage the four shotgun targets anywhere between the two tables. Place shotgun on Right table.

With pistols, repeat rifle instructions.



Staging: Pistols holstered, Rifle on either end table. Shotgun on center table.

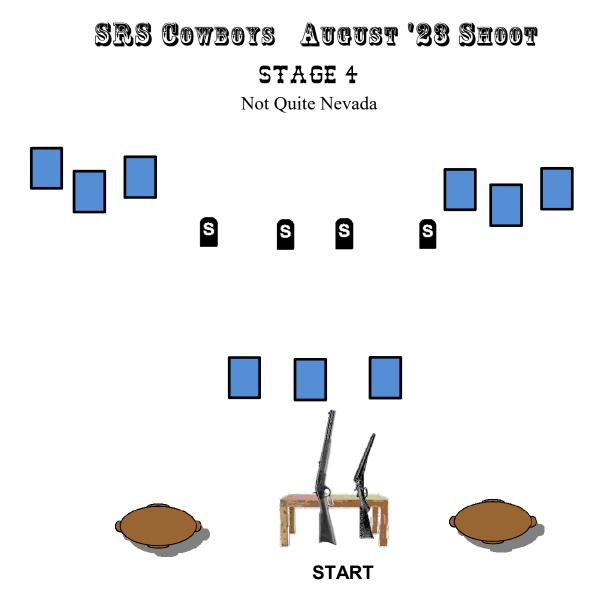
Start: Standing behind center table, not touching guns or ammo.Pistols holstered (with at least 12 rounds in each)😂 🤤

#### Procedure: Say, "B Western!"

After the beep, starting on either end, shoot the pistol targets with a 2 - 1 - 2 sweep **twice**.

Move to rifle and repeat pistols instructions.

Move back to the center and shoot the shotgun targets.



Staging: Pistols holstered, Rifle & Shotgun on table.

Start: Standing behind center table. Posture of choice, not touching guns or ammo.

## Procedure: Say, "Not quite Nevada!"

After the beep, shooter's choice, rifle not last.

With Pistols, shoot a 3 - 4 - 3 sweep.

With Rifle, shoot a 3 - 4 - 3 sweep on one set of the rifle targets.

With shotgun, engage shotgun targets.

# SRS Cowboys August '28 Shoot

## STAGE 5

Pike's Peak





Ammo: Pistols 10, Rifle 10 Shotgun 4+

Staging: Rifle in hands. Pistols holstered. Shotgun on table, pointing down range

Start: Standing one foot touching the Right stone. Rifle in hand.

Procedure: Say, "Pike's Peak!"

After the beep, with rifle shoot a Pike's Peak Sweep, starting on either end. 1 on T1, 2 on T2, 4 on T3, 2 on T4 and 1 on T5.

Take rifle and move to the table. Shooter's choice as to pistols or shotgun.

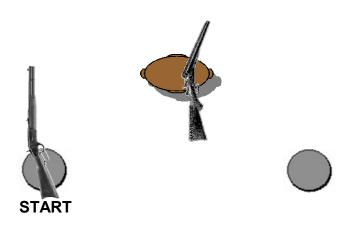
With pistols, repeat the instructions for the rifle targets. With shotgun, shoot knockdown targets.

# SRS Cowboys August '23 Smoot

# STAGE 6

Starting in the Middle





Ammo: Pistols 10, Rifle 10 Shotgun 4+

**Staging:** Rifle with 10 rounds held at cowboy port arms. Pistols holstered. Shotgun pointing safely down range on table.

Start: Standing one foot touching the Left stone. Rifle at Port Arms.

### Procedure: Say, "I'm starting with the middle one!!"

After the beep, with rifle shoot 3 in on middle, then one on each **outside** target. Then 3 in the middle and one on each on each "inside" target.

Take rifle to the table.

### Shooter's choice as to pistols or shotgun.

With pistols, repeat Rifle instructions.

With shotgun, shoot the 4 knockdown targets.