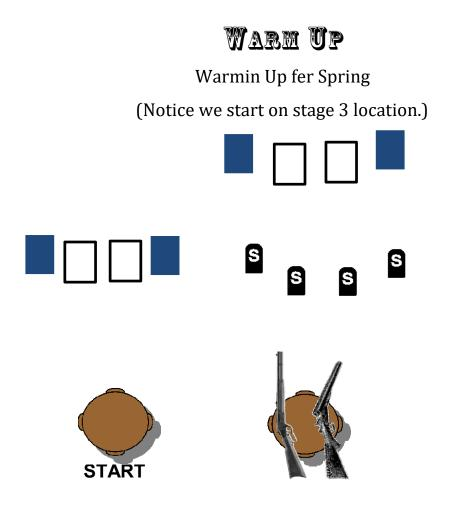


April 2023 Stages



Ammo: Pistols 10, Rifle 10 Shotgun 4+

Staging: Pistols holstered. Rifle and Shotgun on Right table.

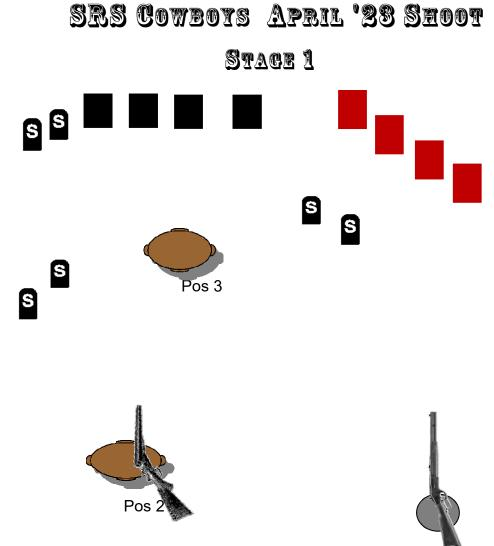
Start: Standing behind left table, hands on pistols.

Procedure: Say, "Let's Shoot!"

ATB, with pistols shoot a middle target 3 times and an outside target twice. Then, repeat on remaining two targets.

With rifle, repeat pistol instructions.

Finish with the shotgun.



Ammo: Pistols 10, Rifle 10 Shotgun 6+

Staging: Rifle loaded with 10 rounds, in hand at POS 1. Shotgun open and empty staged at POS 2. Pistols loaded with 5 rounds each and holstered.

Pos 1

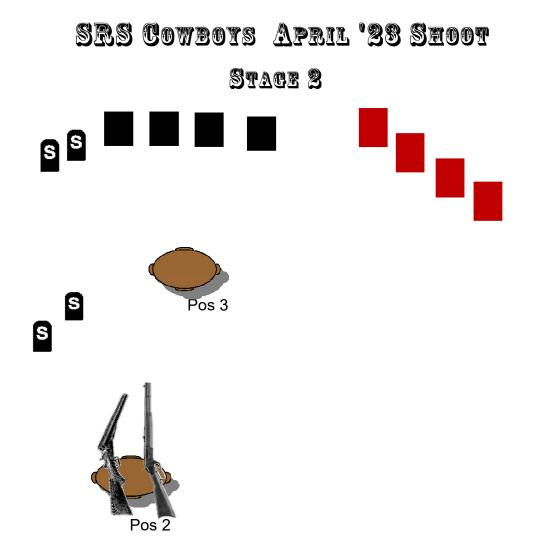
Start: Standing at pos 1 with rifle in hands.

Procedure: Say, "Here I come!!!"

ATB with RIFLE engage the 4 RIFLE targets in a continuous Nevada Sweep starting on either end. Move to POS 2 and make rifle safe pointed at berm.

With SHOTGUN engage 2 knockdown targets in any order, move as you wish and engage 2 right knockdowns. Move to POS 3 and engage the remaining 2 knockdowns in any order. (Make-ups must be make at each position only.)

Make SHOTGUN safe and with PISTOLS as needed engage the 4 PISTOL targets in a continuous Nevada Sweep from either direction.



Ammo: Pistols 10, Rifle 10 Shotgun 4+Staging: Rifle and shotgun on table. Pistols holstered.

Start: Standing behind table at Pos 2.

Position of choice, not touching guns or ammo.

Procedure: Say, "Spring Into Action!"

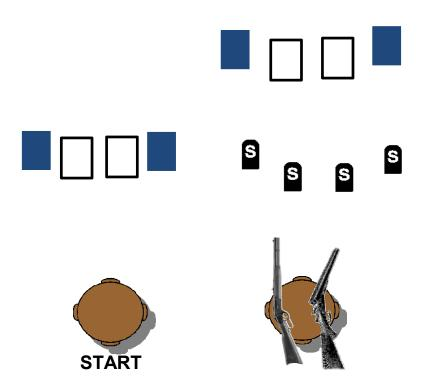
ATB -With rifle, from either end, shoot a "Nevada Sweep" but double tap every 2 nd target. (1-2-2 -3 - 4 - 4 - 3 - 2 - 2 - 1). Stage Rifle safely pointing at side berm. With shotgun, shot the two knockdowns . Move as needed and shoot 2 more knockdowns. Move to Pos 3 make shotgun safe. (Misses must be made up at respective positions.)

With pistols, repeat the rifle instructions.

SRS Cowboys April '23 Shoot

Stage 3

Yup, it's actually Spring!!!



Ammo: Pistols 10, Rifle 10 Shotgun 4+

Staging: Rifle and shotgun on right table. Pistols holstered.

Start: Standing behind center of left table with both hands pointing at targets

Procedure: Say, "Spring for it!"

With pistols, in no particular order, shoot outside targets 3 times and inside targets 2 times each.

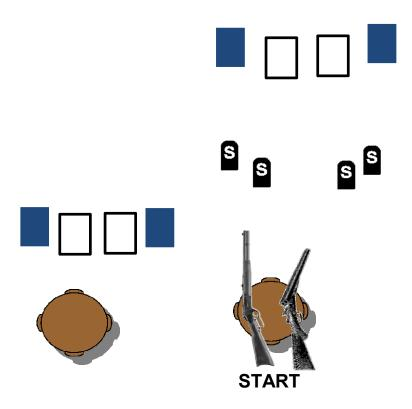
Move to right table and with rifle repeat the pistol instructions.

With shotgun, knock down the shotgun targets.

SRS Cowboys April '23 Shoot

Stage 4

Cats - Not just for Chinese Food



Ammo: Pistols 10, Rifle 10 Shotgun 4+

Staging: Rifle and shotgun on table. Pistols holstered.

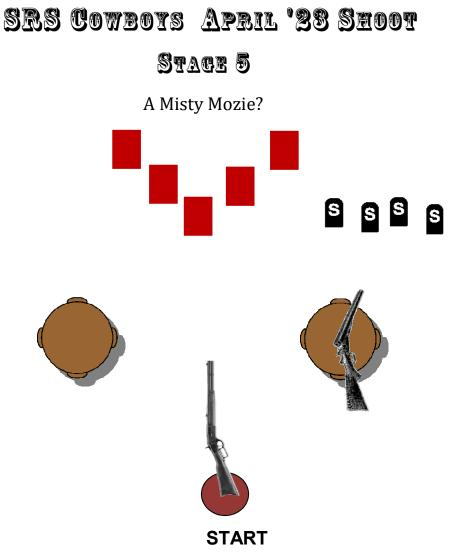
Start: Standing behind right table. One hand touching rifle.

Procedure: Say, "Get them Cats!"

With rifle shoot a "cat herders" sweep. (Nevada sweep, double-tapping the end targets)

With shotgun, shoot shotgun targets. Make shotgun safe.

Move to left table and with pistols repeat the rifle instructions.



Ammo: Pistols 10, Rifle 10 Shotgun 4+

Staging: Rifle at cowboy port arms, shotgun on right table. Pistols holstered.

Start: One foot touching stone. Rifle held at cowboy port arms.

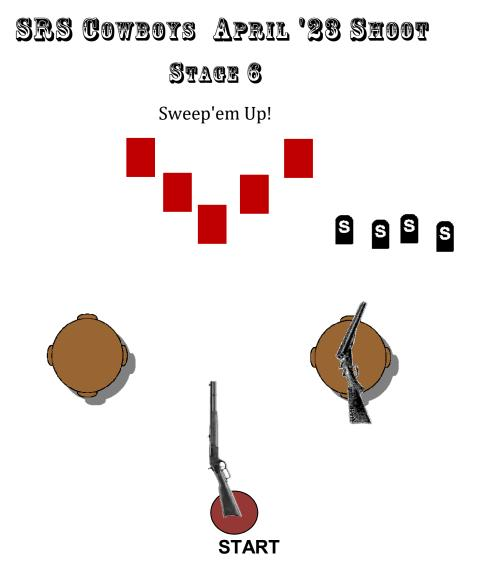
Procedure: Say, "A Misty Mozie!??"

After the beep, with rifle **starting on either side**, sweep the targets 1-2-4-2-1. (One on 1st target, 2 on 2nd, 4 on 3rd, 2 on 4th and 1 on the 5th target)

Move to left table and make rifle safe.

With pistols, repeat rifle instructions. You may shoot anywhere between the tables.

At right table and with shotgun, shoot knockdown targets.



Ammo: Pistols 10, Rifle 10 Shotgun 4+

Staging: Rifle in hands. Pistols holstered. Shotgun on right table.

Start: One foot touching start stone with rifle in hands.

Procedure: Say, "Sweep'em Up!"

With rifle, do two sweeps from either direction.

Move to right table and make rifle safe.

With shotgun, shoot the shotgun targets and make shotgun safe.

Move as you wish, using pistols, repeat rifle instructions.