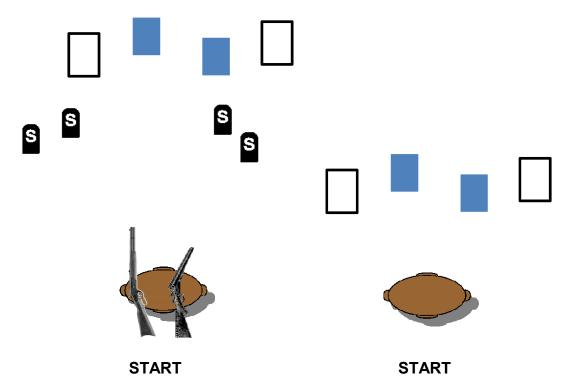


June '22 Stages

#### SWARM UP

The last stage leaves at 7 - Be under it!



Ammo: Pistols 10, Rifle 10 Shotgun 4+

**Staging:** Rifle with 10 rounds on left table. Shotgun on left table.

Pistols holstered.

**Start**: Standing behind table of choice - hands touching gun(s) of choice.

Gun Order: Your choice - rifle NOT last.

Procedure: Say, "Let's get Started!!"

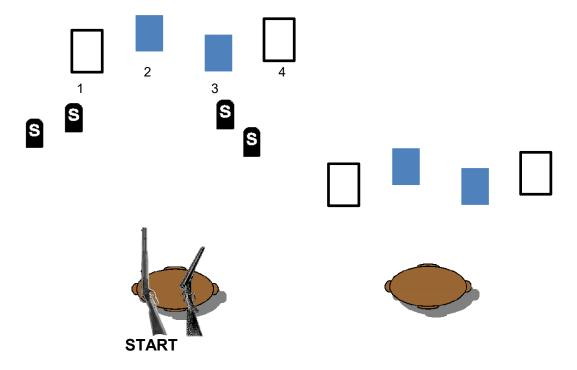
After the beep, Gun order is your choice but rifle cannot be last.

Shoot rifle and pistol targets, outside targets 3 times each and inside targets twice each.

With shotgun, shoot the 4 knockdown targets.

## SRS COWBOYS JUNE '22 SMOOT STAGE 1

Once upon a time, the cowboys and cowgirls had to meet 6 stages. And there was a gunfight each time! The first time involved a cheatin' gambler!



Ammo: Pistols 10, Rifle 10 Shotgun 4+

Staging: Rifle and shotgun on Left table. Pistols holstered.

**Start**: Standing at posture of choice behind left table - not touching guns, ammo, table, hat or body. Hands must stay on wrists for the entire stage.

Gun Order: Rifle, Shotgun, Pistols

Procedure: Say, "Countin' cards??!"

After the beep, with rifle **starting on either end**, double tap the outside target then alternate between 2 & 1.

Then repeat on the opposite 2 targets, starting on the other outside target.

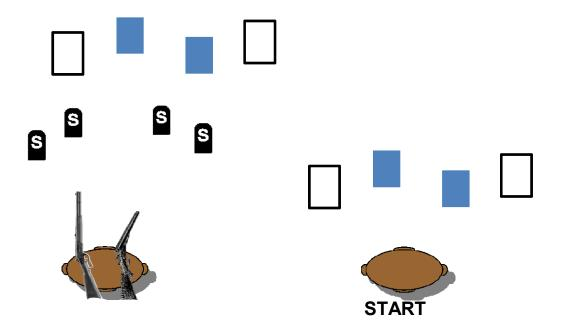
Example, 1,1,2,1,2 the 4,4,3,4,3.

Shoot shotgun targets. Make shotgun safe.

At right table, with pistols, repeat rifle instructions.

# SRS COWBOYS JUNE '22 SMOOT STAGE 2

Yup another stage to meet on a hot day!



**Ammo**: Pistols 10, Rifle 10 Shotgun 4+

**Staging:** Pistols holstered, Rifle & Shotgun on Left table.

Start: Standing behind right table. Hands on hat.

Gun Order: Pistols, Rifle, Shotgun

Procedure: Say, "It's warming Up!"

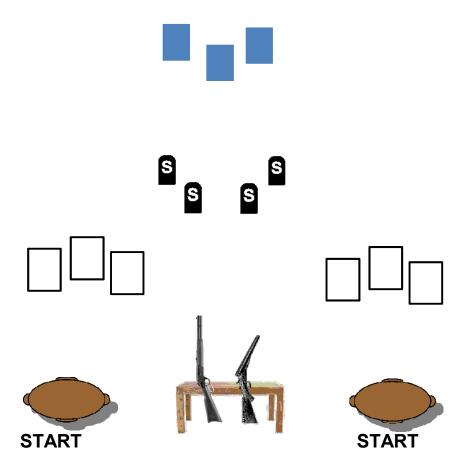
After the beep, shoot the pistol targets in a Nevada sweep

Move to table and with Rifle repeat the instructions used for the pistols.

With shotgun, shoot shotgun targets until down.

## SRS COWBOYS JUNE '22 SHOOT STAGE 3

A stage full! Nine bad guys! Some on each side!



Ammo: Pistols 10, Rifle 10 Shotgun 4+

**Staging:** Pistols holstered, Rifle & Shotgun on table.

**Start**: Standing behind either table, hands on pistols

- at least one foot behind table.

Gun Order: Pistols, Rifle, Shotgun

Procedure: Say, "Side to Side!"

After the beep, shoot the pistol targets with 5 shots on the three targets.

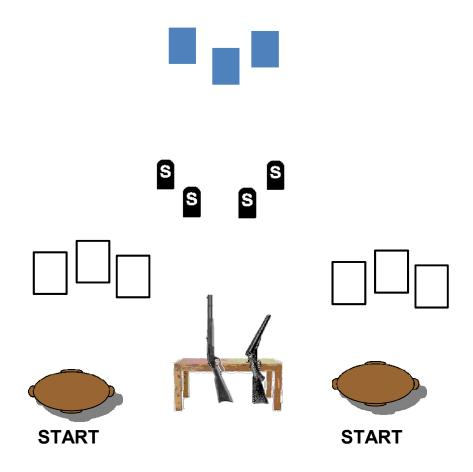
Move other side and repeat. Watch the 170 degree rule. (At least one foot should be behind each table)

Move to center, with rifle and shoot 5 shots on 3 targets - repeat instructions.

With shotgun, shoot shotgun targets.

## SRS COWBOYS JUNE '22 SHOOT STAGE 4

In this fight, you have to take a side!



Ammo: Pistols 10, Rifle 10 Shotgun 4+

**Staging:** Pistols holstered, Rifle & Shotgun on table.

**Start**: Standing in posture of choice not touching guns or ammo.

At least one foot behind either left or right table.

Gun Order: Pistols, Rifle, Shotgun

Procedure: Say, "Looks one Sided to Me!"

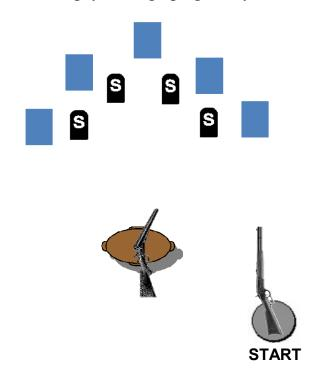
After the beep, shoot the pistol targets with a 1-3-1 sweep starting on either end. Repeat instructions.

Move to center, get rifle and repeat pistol instructions.

With shotgun, shoot shotgun targets.

## SRS COWBOYS JUNE '22 SHOOT STAGE 5

Five bad guys lining up against you!



Ammo: Pistols 10, Rifle 10 Shotgun 4+

Staging: Rifle pointed down range. Pistols holstered.

Shotgun on table.

Start: Standing with one foot touching the stone. Rifle in both hands.

Gun Order: Rifle, then shotgun or pistols

Procedure: Say, "Not fair, It's only 5 to 1!"

After the beep, shoot rifle targets starting on either side, sweeping 1 - 2 - 4 - 2 - 1. (1 on outside, 2 next, 4 in middle, etc)

Make rifle safe on the table.

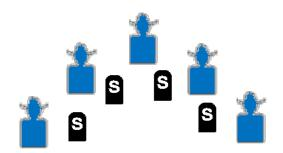
Shooter's choice as to pistols or shotgun.

With pistols, repeat the instructions for the rifle targets.

With shotgun, shoot knockdown targets.

## SRS Cowbors June '22 Shoot STAGE 6

The last stage leaves at 7 - Be under it!







**Ammo:** Pistols 10, Rifle 10 Shotgun 4+

Staging: Rifle with 10 rounds held at low ready. Pistols holstered.

Shotgun on table.

Start: Standing with one foot touching the stone. Rifle at low ready \*.

Gun Order: Rifle, then shotgun or pistols

Procedure: Say, "The Last Stage out!!"

After the beep, with rifle double-tap the middle target, then double tap the other targets working inside out.

Take rifle to the table.

Shooter's choice as to pistols or shotgun.

With pistols, repeat rifle instructions.

With shotgun, shoot the 4 knockdown targets.

\* Low Ready Rifle MAY be shouldered.

Muzzle pointed at ground below targets.