

Ammo: Pistols 10, Rifle 10 Shotgun 4+

Staging: Pistols holstered. Rifle on left table, Shotgun right table.

Start: Standing behind left table with hands on table.

Procedure: Say, "Let's Shoot!"

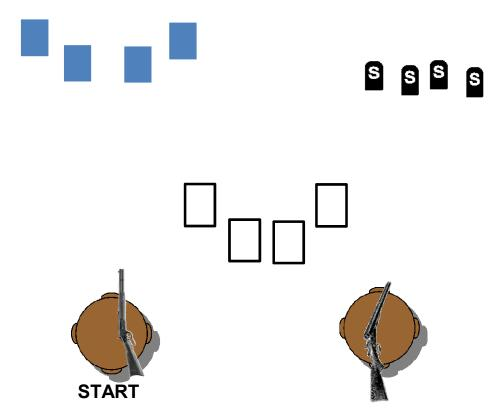
ATB, with rifle engage rifle targets with at least 2 rounds each.

Move as you like and with pistols, repeat rifle instructions.

At right table engage the 4 knockdown targets.

Stage 1

A Simple Shoot Out



Ammo: Pistols 10, Rifle 10 Shotgun 4+

Staging: Rifle on left table, shotgun on right table. Pistols holstered.

Start: Standing behind left table, both hands on rifle.

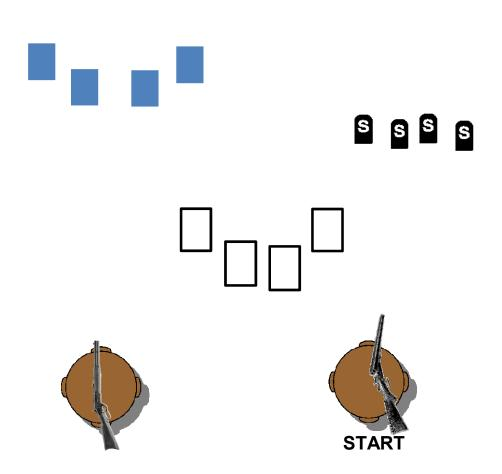
Procedure: Say, "A Simple Shoot out"

After the beep, starting on either side, sweep the rifle targets 2-3-3-2.

Move between the tables and with pistols, repeat rifle instructions.

Move to right table and with shotgun, shoot knockdown targets.

Stage 2



Ammo: Pistols 10, Rifle 10 Shotgun 4+

Staging: Rifle on left table, shotgun on right table. Pistols holstered.

Start: Standing behind Right table, both hands on shotgun.

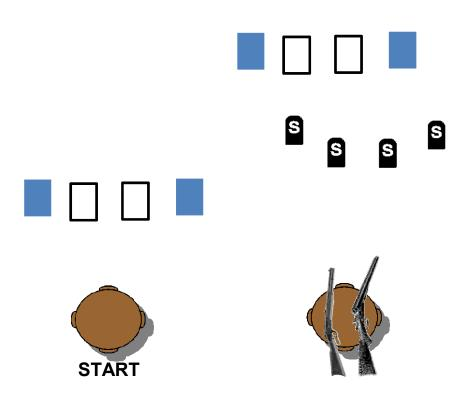
Procedure: Say, "Are you a Lefty?"

After the beep, shoot the shotgun targets. Make shotgun safe.

Move to rifle and shoot a Nevada Sweep.

Anywhere along the firing line with pistols shoot a continous Nevada Sweep on pistol targets.

Stage 8



Ammo: Pistols 10, Rifle 10 Shotgun 4+

Staging: Rifle and shotgun on right table. Pistols holstered.

Start: Standing behind center of left table with hands on pistols.

Procedure: Say, "Spring for it!"

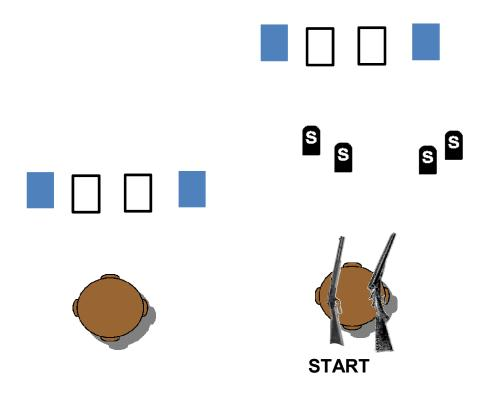
With pistols, in no particular order, shoot outside targets 4 times and inside targets once each.

Move to right table and with rifle repeat the pistol instructions.

With shotgun, knock down the shotgun targets.

Stage 4

Cats - Not just for Chinese Food

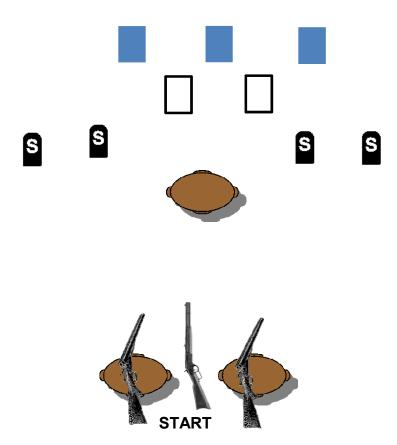


Ammo: Pistols 10, Rifle 10 Shotgun 4+
Staging: Rifle and shotgun on right table. Pistols holstered.
Start: Standing behind right table. Hands on rifle.
Procedure: Say, "Get them Cats!"
With rifle shoot a "cat herders" sweep. (Nevada sweep, double-tapping the end targets)
With shotgun, shoot shotgun targets. Make shotgun safe.

At the left table, with pistols repeat the rifle instructions.

Stage 5

What's with this W?



Ammo: Pistols 10, Rifle 10 Shotgun 4+

Staging: Rifle held at port arms, shotgun on either table. Pistols holstered.

Start: Standing between the tables holding rifle at port arms.

Procedure: Say, "What!!!"

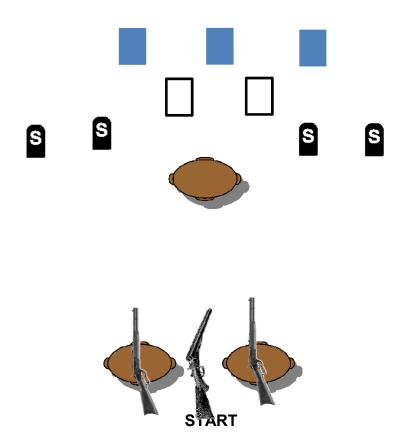
ATB -With rifle, starting on either end, sweep the targets from either end. Repeat. Stage Rifle safely **pointing at side berm**.

With shotgun, shoot the four knockdowns . Make shotgun safe on table pointing at side berm.

Move to forward table and with pistols, repeat the rifle instructions.

Stage 6

Why are we shooting a W again?



Ammo: Pistols 10, Rifle 10 Shotgun 4+

Staging: Shotgun held in both hands, rifle on either table. Pistols holstered.

Start: Standing between the tables holding shotgun in both hands.

Procedure: Say, "WHY!"

ATB - With shotgun, shoot the four knockdowns . Make shotgun safe on table pointing at side berm.

With rifle, starting on either end, shoot blue targets, **then** white targets once each. Repeat. Stage Rifle safely **pointing at side berm**.

From behind forward table with pistols, repeat the rifle instructions.