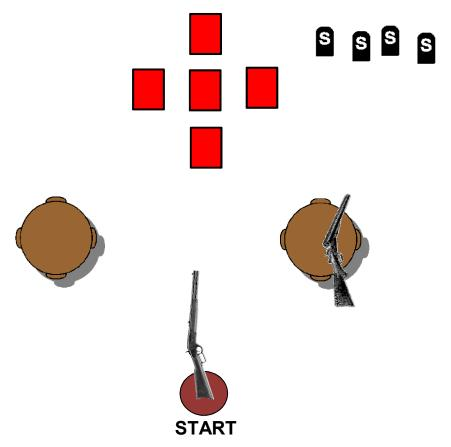


February 2022 Valentine's Match Stages

Warm Up

Warmin Up fer yer Valentine



Ammo: Pistols 10, Rifle 10 Shotgun 4+

Staging: Pistols holstered. Rifle in hands. Shotgun on an outside table.

Start: Standing with one foot on stone, rifle in hands.

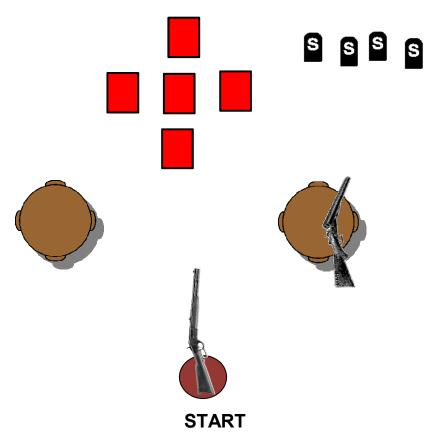
Procedure: Say, "Warmin UP for ya!"

ATB, with rifle, double tap each target. Stage rifle safely on either table.

With shotgun, engage the shotgun targets. Maybe you'll get married!

With pistols anywhere on firing line, repeat the rifle instructions.

Lovin' it!



Ammo: Pistols 10, Rifle 10 Shotgun 4+

Staging: Rifle at cowboy port arms, shotgun on right table. Pistols holstered.

Start: One foot touching stone. Rifle held at cowboy port arms.

Procedure: Say, "Fer my Valentine!"

After the beep, starting on bottom target, sweep the vertical targets then double-tap one of the side targets. Repeat vertical sweep then double-tap the other side target.

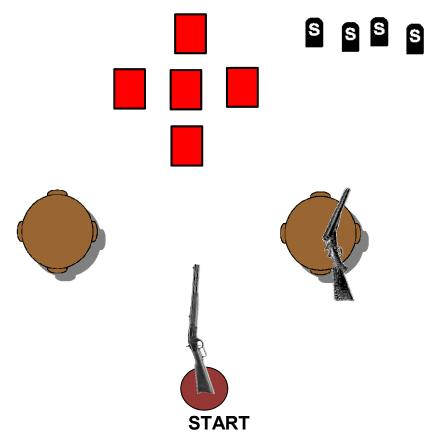
Move to left table and make rifle safe.

With pistols, repeat rifle instructions. You may shoot anywhere along firing line.

Move to right table and with shotgun, shoot knockdown targets.

SRS Cowbors Valentine's '22 Shoot Stage 2

Dottin I's and crossing T's



Ammo: Pistols 10, Rifle 10 Shotgun 4+

Staging: Rifle in hands. Pistols holstered. Shotgun on right table.

Start: One foot touching start stone with rifle in hands.

Procedure: Say, "I'll cross that T!"

With rifle, do a Nevada sweep on the 3 vertical targets, then another Nevada sweep on the 3 horizontal targets.

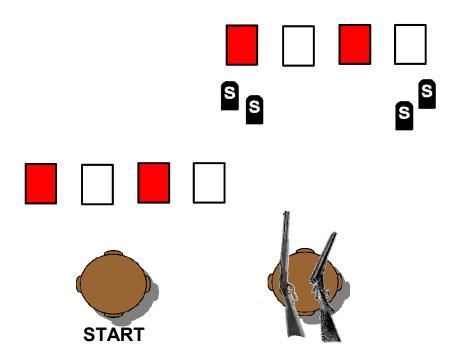
Move to right table and make rifle safe.

With shotgun, shoot the shotgun targets and make shotgun safe.

Anywhere on the firing line, with pistols repeat rifle instructions.

Well this is a story about some cowboys and cowgirls

You know how these stories go. Someone has to rescue their valentine. And you are that someone.



Ammo: Pistols 10, Rifle 10 Shotgun 4+

Staging: Rifle and shotgun on right table. Pistols holstered.

Start: Standing behind center of left table with hands on pistols.

Procedure: Say, "I'll rescue the Cowgirls (Cowboys)!"

With pistols, do a Lawrence Welk Sweep starting from either side.

Move to right table and with rifle repeat pistol instructions.

With shotgun, knock down the shotgun targets.

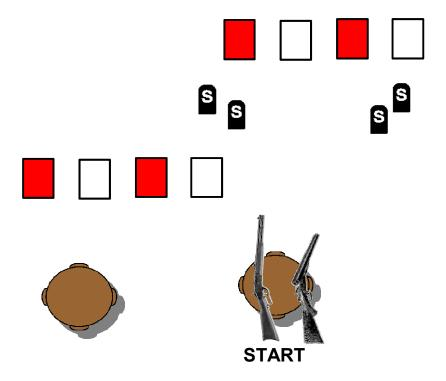
* Lawrence Welk Sweep 1 on first target, 2 on second, 3 on third and 4 on fourth.

1 ana 2, ana 3, ana 4. Wunnerful, Wunnerful.

SRS Cowbors Valentine's '22 Shoot Stage 4

Well the story continues. But sometimes relationships are back and forth

But you know you will get through it for love!



Ammo: Pistols 10, Rifle 10 Shotgun 4+

Staging: Rifle and shotgun staged on table. Pistols holstered.

Start: Standing behind right table, posture of choice, one hand on rifle.

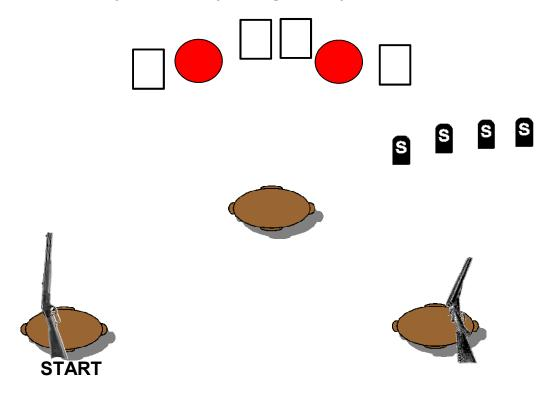
Procedure: Say, "It's back and forth!"

With rifle alternate for 5 shots on two targets, Then repeat on other two targets. You may start inside or outside on each "pair".

With shotgun, shoot shotgun targets. Make shotgun safe.

Move to left table and with pistols repeat rifle instructions.

Hawkeye Gin - Every Young Cowboy's Valentine Wish



Ammo: Pistols 10, Rifle 10 Shotgun 4+

Staging: Rifle on left table and shotgun on right table.

Pistols holstered.

Start: Standing behind left, any posture, hands on rifle.

Procedure: Say, "You said "What??!!!"

ATB, with rifle starting on **either side** shoot "Crazy Lover sweep"

2 on first, 1 each on second, third and fourth.

Then 2 on third, 1 each on fourth, fifth and sixth.

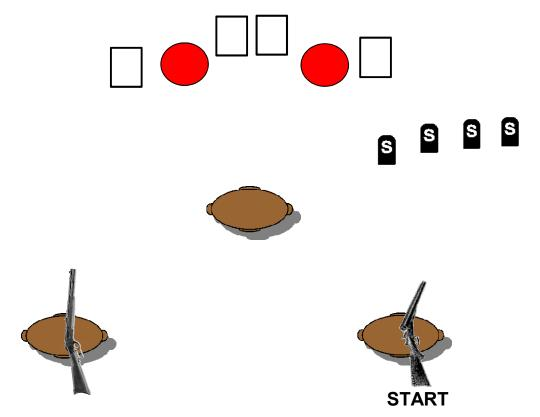
(1-1-2-3-4-3-3-4-5-6).

Stage empty rifle pointing at side berm.

With shotgun from behind the right table, shoot the shotgun targets. Any make-ups must be made from behind table. Stage shotgun pointing at side berm.

Move to forward table and repeat rifle instructions.

A simpler sweep fer yer Sweetie!



Ammo: Pistols 10, Rifle 10 Shotgun 4+

Staging: Rifle on left table. Shotgun in hand behind right table. Pistols holstered.

Start: Standing behind right table, shotgun in hand.

Procedure: Say, "This is fer you, Darlin!"

ATB - with shotgun engage shotgun targets. Restage shotgun safely pointing at side berm.

With a rifle, starting on either outside target, shoot a 1-3-1-1-3-1 sweep. Restage rifle safely pointing at side berm.

Move to forward table. With pistols, starting on an outside target, shoot a 1-3-1 sweep on 3 targets. Repeat starting on the opposite outside target.