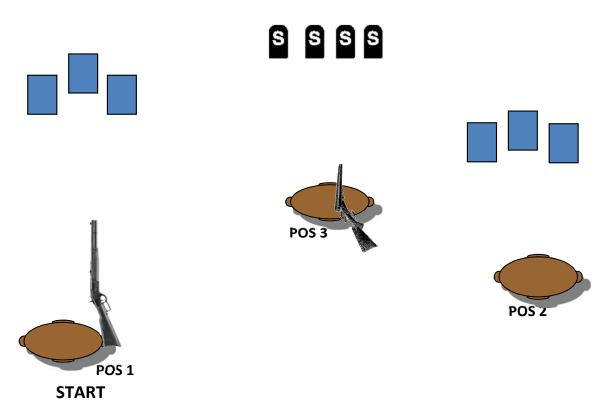


April '22 Stages

Warm Up



Ammo: Pistols 10, Rifle 10 Shotgun 4+

Staging: Rifle on table at POS 1. Pistols holstered. Shotgun at POS 3

Start: Standing at POS 1 with one hand on Rifle

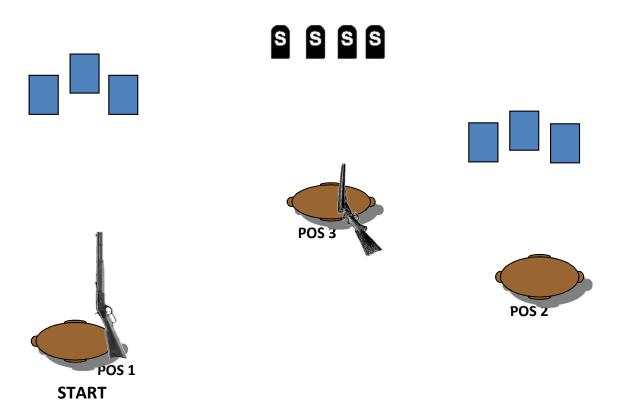
Procedure: Say, "Let's Do It!"

ATB - With Rifle shoot a 1-2-1-2-3 sweep from either end. Repeat instructions. Make Rifle safe pointing at berm (between the table rails) at POS 1 or 2.

Move to POS 2, with Pistols shoot as per rifle instructions.

Move to POS 3 and with Shotgun knock down 4 Shotgun targets in any order.

STAGE 1
Ya caught'em. But can you Keep 'em?



Ammo: Pistols 10, Rifle 10 Shotgun 4+

Staging: Rifle in hand at POS 1. Pistols holstered. Shotgun at POS 3

Start: Standing at POS 1 with Rifle in hand

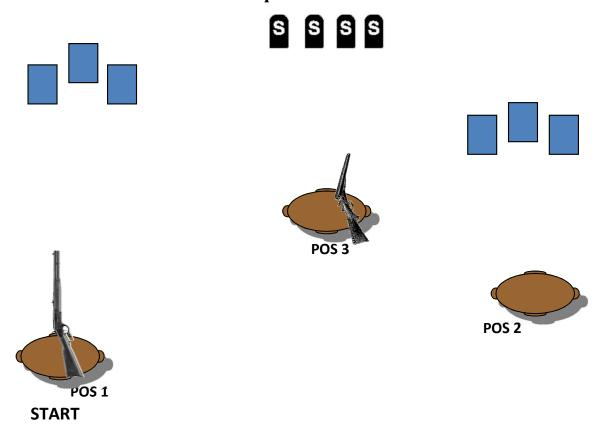
Procedure: Say, "Stick 'em up!"

ATB - With Rifle shoot R2 with 2 shots then sweep from either end. Repeat instructions. Make Rifle safe pointing at berm (between the table rails) at POS 1 or 2.

At POS 2, with Pistols shoot as per rifle instructions.

Move to POS 3 and with Shotgun knock down 4 Shotgun targets in any order.

STAGE 2
Head'm up. Move 'em out!



Ammo: Pistols 10, Rifle 10 Shotgun 4+

Staging: Pistols holstered, Rifle on POS 1, Shotgun on POS 3

Start: Behind POS 1, hands Texas Surrender

Procedure: Say, "Giddy Up!"

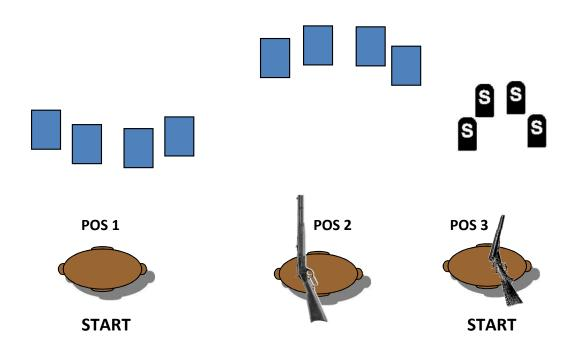
ATB - With Rifle shoot a double tap Nevada Sweep starting on either end.

Make Rifle safe pointing at berm (between the table rails) at POS 2.

At Pos 2, with Pistols shoot a double-tap Nevada Sweep starting on either end.

Move to Shotgun and knock down 4 Shotgun targets in any order.

STACE 8 Here's some dynamite. Throw it at 'em!



Ammo: Pistols 10, Rifle 10 Shotgun 4+

Staging: Pistols holstered, Rifle on table at POS 2, Shotgun on table POS 3

Start: Behind POS 1 or POS 3, any position not touching guns or ammo.

Procedure: Say, "Throw it!"

ATB - IF starting on Left, With pistols shoot a Lawrence Welk Sweep starting from either end. 1 on 1, 2 on 2, 3 on 3, 4 on 4.

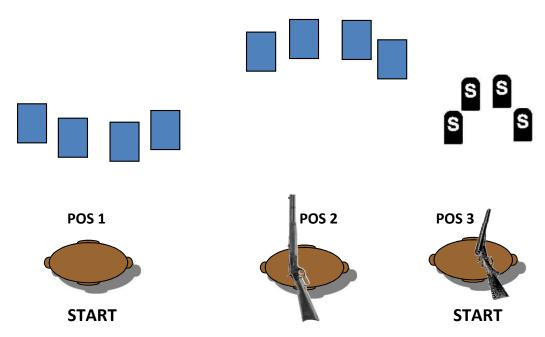
Move to Rifle and from POS 2 shoot Rifle per Pistol instructions

With Shotgun knock down 4 Shotgun targets in any order.

IF starting on Right, shoot Shotgun, Rifle, then pistols.

STACE 4

Here's more dynamite. Throw it again!



Ammo: Pistols 10, Rifle 10 Shotgun 4+

Staging: Pistols holstered, Rifle on table at POS 2, Shotgun on table POS 3

Start: Behind POS 1 or POS 3, hands on guns.

Procedure: Say, "Throw it again!"

ATB - IF starting on Left, With pistols shoot a 2-3-3-2 Sweep starting from either end.

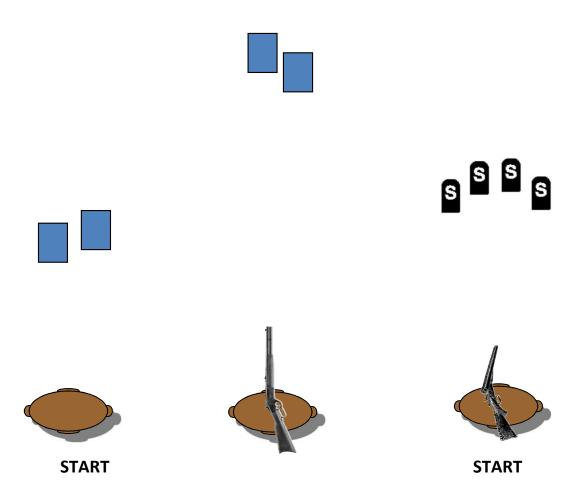
Move to Rifle and from POS 2 shoot Rifle per Pistol instructions

With Shotgun knock down 4 Shotgun targets in any order.

IF starting on Right, shoot Shotgun, Rifle, then pistols.

STACE 5

Where Do I Start?



Ammo: Pistols 10, Rifle 10 Shotgun 4+

Staging: Pistols holstered, Rifle on center table, Shotgun on right table

Start: Left or right table. Posture of choice, not touching gun(s) or ammo.

Procedure: Say, "I'll start here, Ringo!"

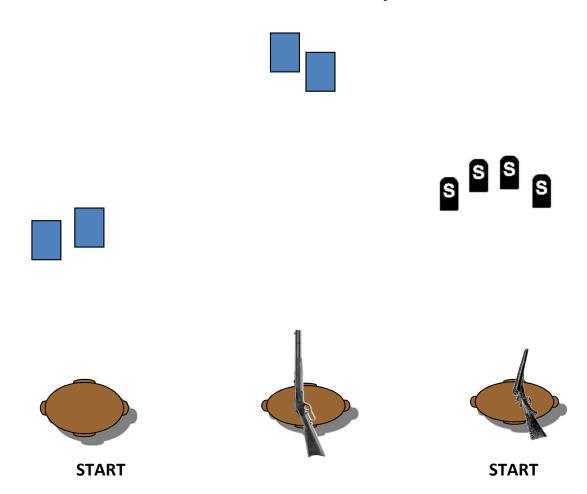
ATB - If on left, with pistols shoot a 1,1,3 sweep starting on either target. Repeat instructions.

Move to rifle and repeat pistol instructions

With Shotgun knock down Shotgun targets.

If starting on right, shoot shotgun, rifle then pistols.

STACE 6 Let's Give this One More Try



Ammo: Pistols 10, Rifle 10 Shotgun 6+

Staging: Pistols holstered, Rifle on center table, Shotgun flat on right table.

Start: At left or right table, hands touching gun(s)

Procedure: Say, "Let's try it THIS way!"

ATB - If starting on left, with pistols shoot a 2, 1, 2 sweep on the two targets - starting on either target. Repeat instructions.

Move to rifle and repeat pistol instructions.

With Shotgun knock down Shotgun targets.

If starting on right, shoot shotgun, rifle then pistols.