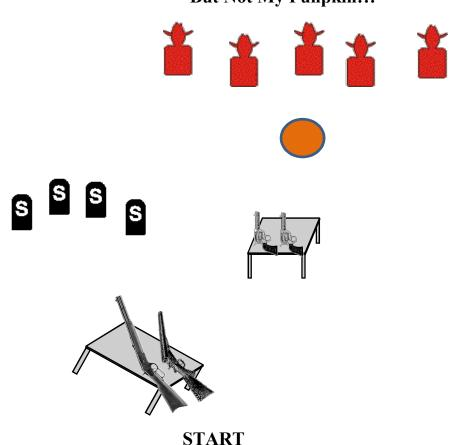


# South River Shootists' October 2021 Match Stages

Provided by Marauder & Crew

#### SRS OCTOBER '21 STACES WARM UP

They're sneaking around for a punkin! **But Not My Punpkin!!!** 



Ammo: Pistols 10, Rifle 10 Shotgun 4+

Staging: Two pistols, loaded with five rounds each and holstered.

Rifle, loaded with 10 rounds, in hand.

Shotgun, with at least four rounds on your person, staged on the table.

**Starting Position:** Standing with at least one foot behind table, rifle in hand.

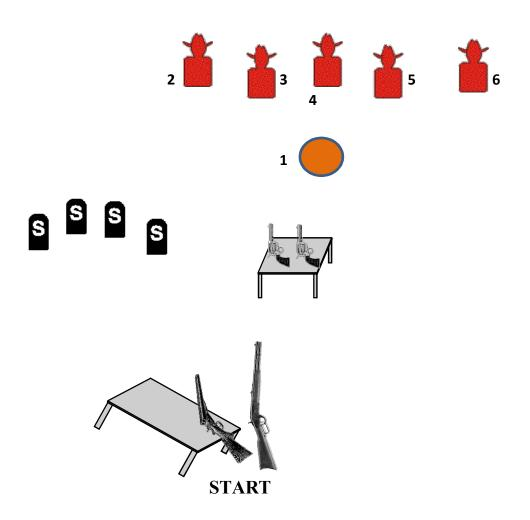
**Procedure:** Shooter will say "**Not MY Punkin'!**" and wait for the beep. ATB, engage the back 5 rifle targets in a double-tap Sweep from either end. **Place rifle on table, pointing safely at berm.** 

Shoot the shotgun knockdown targets.

Return shotgun to table, pointing at berm.

Move to forward table and engage pistols with same instructions as for the rifle.

Countin on my Pumpkin



**Ammo**: Pistols 10, Rifle 10 Shotgun 4+

Staging: Pistols holstered, Rifle in hands. Shotgun staged on table.

Start: Standing behind and slightly to the right of the table, with rifle in hands.

#### Procedure: Say, "I can't count that far!"

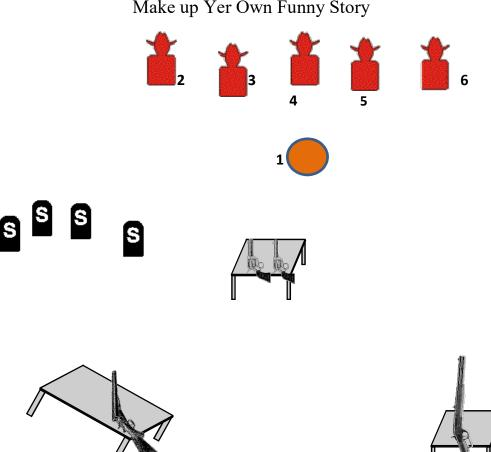
ATB engage the 6 targets in a 1,2,1,3,1,4,1,5,1,6 sweep, make rifle safe on table. (Pointed at side berm) **Note**: Target 2 may be on left or right.

With shotgun, knockdown 4 shotgun targets, any order.

Return shotgun to the table, pointing safely into the berm.

Move to center table and with revolvers engage the 6 revolver targets in a 1,2,1,3,1,4,1,5,1,6 sweep (i.e., 1st five 1,2,1,3,1; then 4,1,5,1,6).

It's Your Pumpkin Make up Yer Own Funny Story



Ammo: Pistols 10, Rifle 10 Shotgun 4+

Staging: Pistols holstered, Rifle on right table. Shotgun staged on table.

Start: Standing with at least one foot behind right table. Hands on hat, posture of choice.

**START** 

Procedure: When ready, say "That's MY Story!!!"

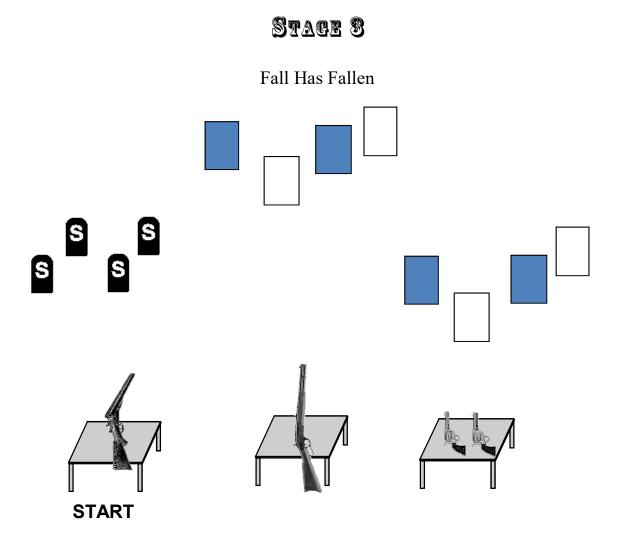
With rifle triple-tap R1 (Pumkin), then shoot R2 through R6 once each (any order), then double tap R1. Make rifle safe.

At left table, shoot shotgun targets.

Return shotgun to table, pointing safely at the berm.

At forward table and with pistols repeat the instructions for the rifle.

#### SRS Scary October '21 Stages



Ammo: Pistols 10, Rifle 10 Shotgun 4+

Staging: Two pistols, loaded with five rounds each and holstered.

Rifle, loaded with 10 rounds, staged on center table.

Standing behind left table, Shotgun, in hands, with at least four rounds on your person.

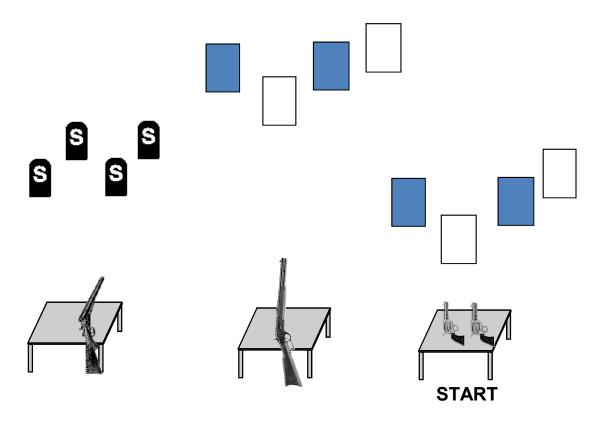
**Starting Position:** Standing behind left table with shotgun in hands.

**Procedure:** Shooter will say "I'm not fallen for That!" and wait for the beep. After the beep, starting behind left table with shotgun in hands, engage shotgun targets. (Make shotgun safe).

With rifle do a continuous Nevada sweep on the rifle targets. (Start on either end) Make rifle safe.

At right table, shoot pistols with the same instructions as the rifle.

TWO-Timing, Sometimes



Ammo: Pistols 10, Rifle 10 Shotgun 4

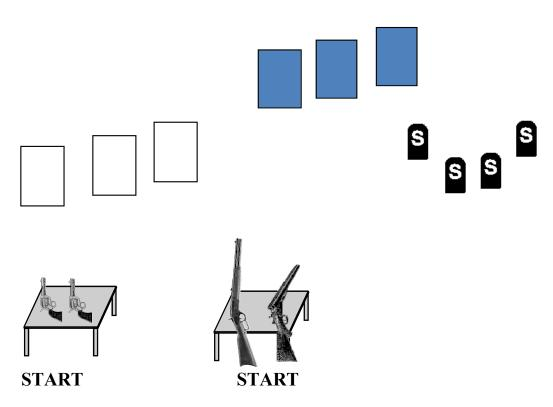
*Staging:* Two pistols, loaded with five rounds each. Pistol(s) in hand, barrel(s) on table. Rifle loaded with 10 rounds, staged on center table. Shotgun staged on left table.

**Starting Position:** Standing behind right table holding pistol(s) with barrel(s) touching table.

**Procedure:** Shooter will say "Why you two-timing...!" and wait for the beep. After the beep, with pistols do a continuous Nevada sweep double tapping every other target. 1 - 2 - 1 - 2 - 1 - 2 - 1 (Start on either end). You may place empty pistols on table OR reholster.

Move to center table and shoot rifle with the pistol instructions. Move to Shotgun and shoot the four shotgun targets in any order.

Let's Shoot



Ammo: Pistols 10, Rifle 10 Shotgun 4+

**Staging:** Two pistols loaded with five rounds each and holstered. Rifle, loaded with 10 rounds, staged on the right table. Shotgun, with at least four rounds on your person, staged on the right table.

**Starting Position:** Standing posture of choice, behind gun of choice, not touching guns or ammo.

Procedure: Shooter will say "Let's Shoot!" Start with gun of choice.

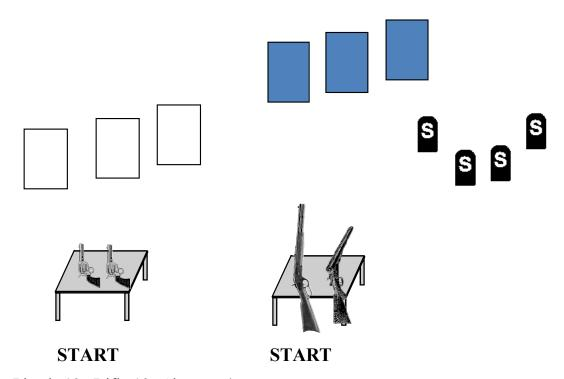
Note: Guns shot any order, except rifle cannot be shot last.

With pistols, double-tap each target, then dump 4 on center target.

With rifle and repeat the instructions for the pistols.

With Shotgun and engage the shotgun targets.

Short on Information - 311



Ammo: Pistols 10, Rifle 10 Shotgun 4+

*Staging:* Two pistols loaded with five rounds each and holstered.

Rifle, loaded with 10 rounds, staged on the right table.

Shotgun, with at least four rounds on your person, staged on the right table.

Starting Position: Standing behind either table, posture of choice, not touching guns.

**Procedure:** Shooter will say "Three One One!" and wait for the beep.

ATB, **if starting at left**, shoot pistol. First target 3 times, then **once each** on the other two. Repeat starting on the same target as before.

Move to rifle . Repeat pistol instructions.

Shotgun targets are engaged any order.

If starting on right, shoot shotgun, rifle, then pistols.