

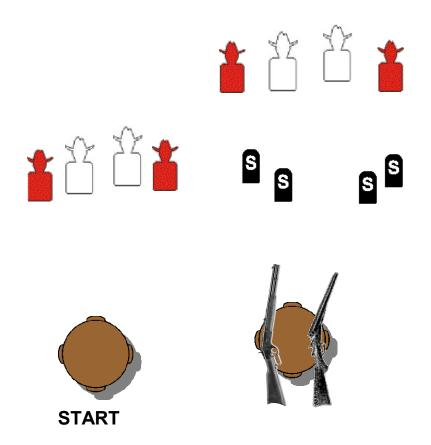
# January 2020 Monthly Match Stages

Stages may be modified due to weather conditions

### South River Shootists January '20

### WARM-UP

I'm Warmin Up!



Ammo: Pistols 10, Rifle 10 Shotgun 4+

**Staging:** Rifle and shotgun on right table. Pistols holstered.

Start: Standing behind left table.

Procedure: Say, "I'm warmin Up!"

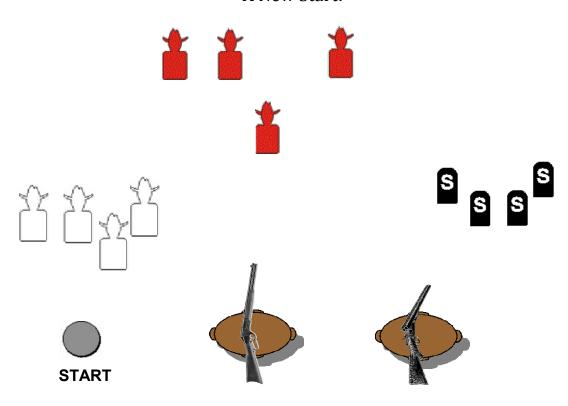
At the left table, with pistols shoot a Lawrence Welk sweep\*.

### Shooters choice as to rifle or shotgun next.

With rifle starting on either side, shoot a Lawrence Welk sweep. With shotgun, shoot shotgun targets. Make shotgun safe on left table.

\* Lawrence Welk sweep: 1 shot on first target, 2 shots on second, 3 shots on third and 4 shots on fourth target.

A New Start!



Ammo: Pistols 10, Rifle 10 Shotgun 4+

**Staging:** Rifle on Left table and shotgun on right. Pistols holstered.

**Start**: Standing with at least one foot touching stone. Hands on pistol(s).

### Procedure: Say, "This is a new start - Again!"

ATB, with pistols shoot the close target one and the others 3 times each.

Move to left table and repeat pistol instructions.

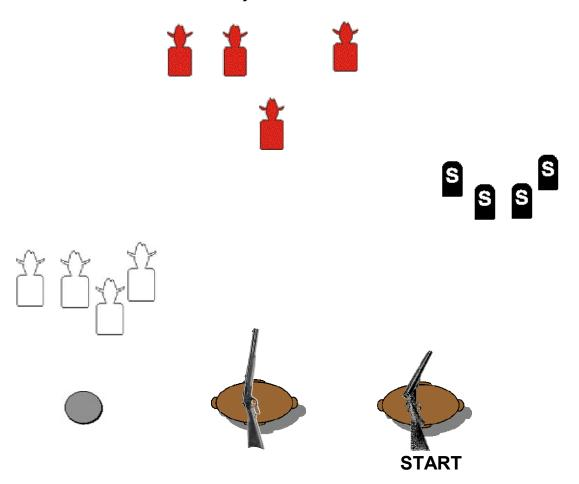
With rifle, shoot close target once, then each far target 3 times.

Get shotgun, and shoot shotgun targets.

### South River Shootists January '20

### Stage 2

Something strange goin' on here I think they sent their twins after us.



Ammo: Pistols 10, Rifle 10 Shotgun 4+

**Staging:** Rifle on Left table and shotgun on right. Pistols holstered.

Start: Standing behind right table. Any position, hands not touching guns or ammo.

Procedure: Say, "You look sorta familiar - that's BAD!"

ATB - Get shotgun, and shoot shotgun targets.

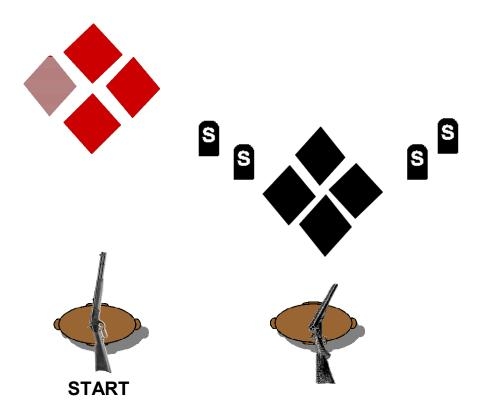
With rifle, triple-tap the back targets, then the close target once.

With pistols, from position of choice, repeat the rifle instructions.

## South River Shootists January '20

### STACE 3

Crossed Off!



Ammo: Rifle 10, Shotgun 4+, Pistols 10

Staging: Rifle in both hands, shotgun on right table. Pistols holstered.

**Start**: Standing behind left table. Rifle in both hands.

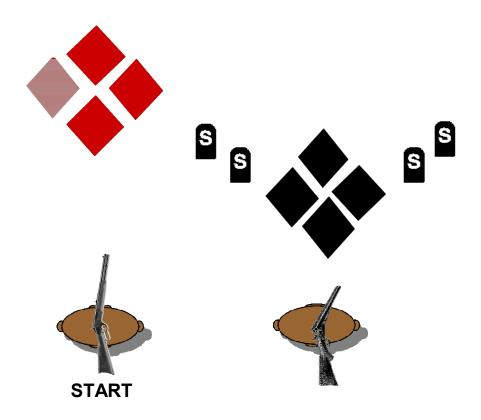
### Procedure: Say, "I'm crossin ya off my list!"

At the beep engage alternate on the horizontal targets for 5 rounds, then on the vertical for 5 rounds. Stage rifle on either table.

With shotgun, shoot the four knockdowns.

With pistols from location of choice, repeat rifle instructions.

Goin' In Circles



Ammo: Rifle 10, Shotgun 4+, Pistols 10

Staging: Rifle on left table, shotgun on right table. Pistols holstered.

Start: Standing behind left table. Hands not touching guns or ammo.

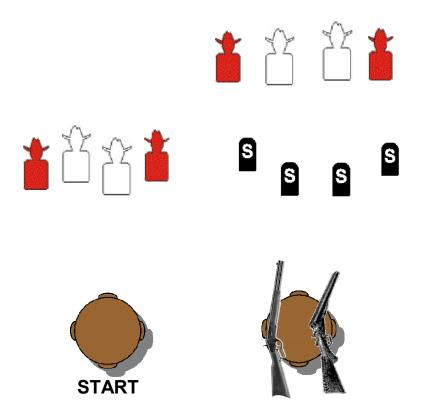
### Procedure: Say, "I'm rounding ya Up!"

At the beep, starting on the bottom target shoot the targets in a continuous circular motion, either clockwise our that other way. Stage rifle on either table.

With pistols from location of choice, repeat rifle instructions.

With shotgun, shoot the four knockdowns.

An early Winter?



Ammo: Pistols 10, Rifle 10 Shotgun 4+

**Staging:** Rifle and shotgun on right table. Pistols holstered. **Start**: Standing behind center of left table with hands on hips

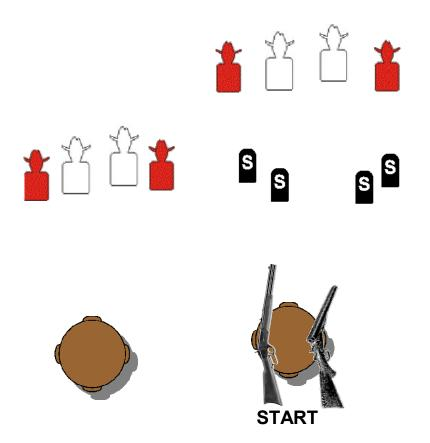
Procedure: Say, "It Is Winter!"

With pistols, shoot one of the middle targets, then sweep all four. Repeat starting on the other middle target.

Move to right table and with rifle repeat the pistol instructions.

With shotgun, knock down the shotgun targets.

But I'm still Warm!



**Ammo:** Pistols 10, Rifle 10 Shotgun 4+

**Staging:** Rifle and shotgun on right table. Pistols holstered. **Start**: Standing behind right table. Hands on gun of choice.

Procedure: Say, "I'm keepin warm!"

**Shooters choice** to start with Rifle or Shotgun..

With rifle starting on either side, triple tap the outside targets and double-tap the middle two - any order.

With shotgun, shoot shotgun targets. Make shotgun safe on left table.

At the left table, with pistols repeat the rifle instructions.