

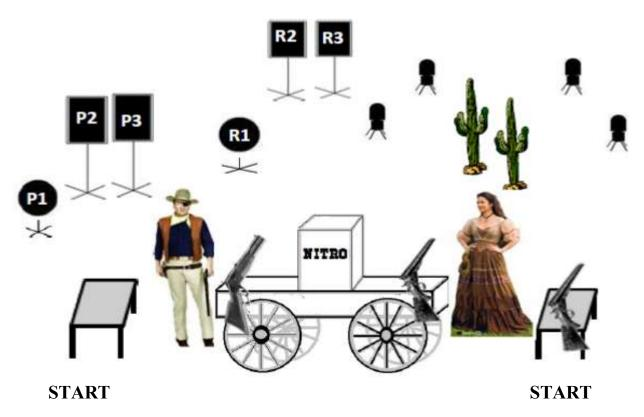
South River Shootists' January 2018 Match Stages

Provided by Marauder & Crew

SRS THANKSCIVING '17 STACES

Warm up

I hope I can warm up.



Ammo: Pistols 10, Rifle 10 Shotgun 4+

Staging: Pistols holstered, Rifle on left end of wagon, Shotgun on right end of wagon or on right table.

Starting Position: Standing behind the left table or behind the right table.

Procedure: Shooter will say "Let's Shoot'!" and wait for the beep.

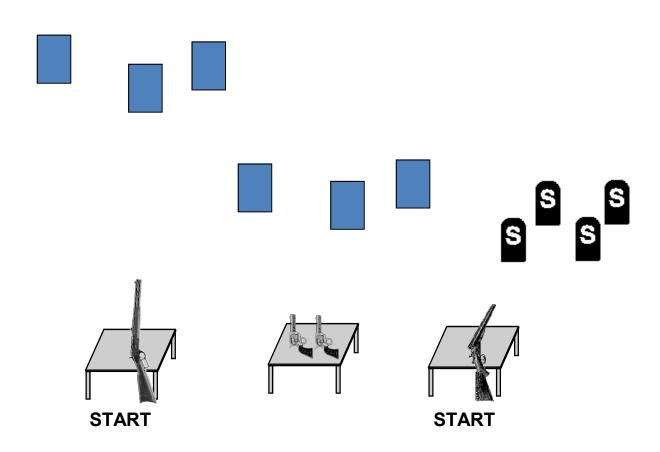
If on left, with pistols do a double-tap Nevada sweep on the pistol targets.

With rifle, repeat pistol instructions.

With shotgun engage two targets from the Left of Eula and two targets from the Right of Eula.

If starting on right, shoot Shotgun, Rifle, then Pistols.

It's a Whole New Year!



Ammo: Pistols 10, **Rifle 9** Shotgun 4+

Staging: Two pistols, loaded with five rounds each and holstered.

Rifle, loaded with **9 rounds**, staged on left table.

Shotgun, with at least four rounds on your person, staged on right table.

Starting Position: Standing behind center of the table of the rifle or shotgun.

Procedure: Shooter will say "A New Resolution!" and wait for the beep.

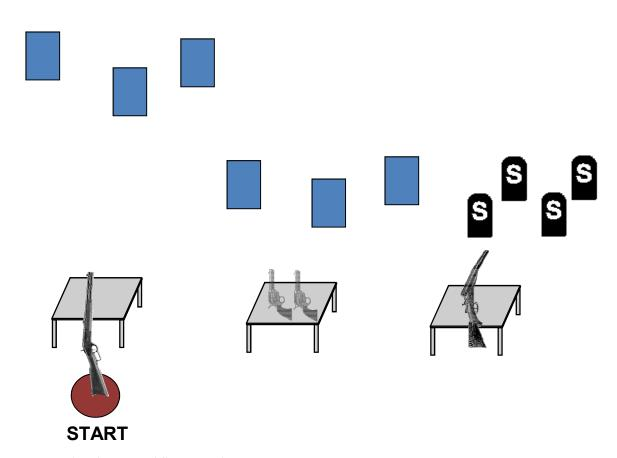
After the beep, if starting on left, with rifle do a Nevada sweep on the rifle targets for 9 rounds. Make rifle safe.

At the center table and shoot pistols with the same 2 Nevada sweeps.

Shotgun - shoot the four shotgun targets in any order. Make shotgun safe.

If starting on right, shoot shotgun, pistols, then rifle.

And it's COLD!



Ammo: Pistols 10, Rifle 10 Shotgun 4

Staging: Two pistols, loaded with five rounds each and holstered. Rifle, loaded with 10 rounds, held in both hands. Shotgun staged on right table.

Starting Position: Standing with at least one foot touching the starting stone, rifle in hands.

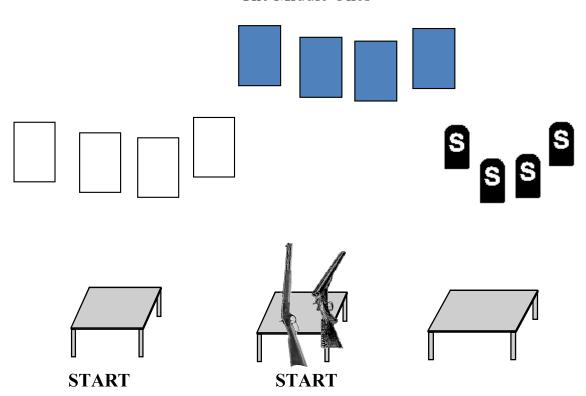
Procedure: Shooter will say "I'm almost Warm!" and wait for the beep.

After the beep, from rifle location, shoot the center target twice, then an outside target 3 times. Shoot center target twice and the other target 3 times.

Move to center table and with pistol, shoot pistols with the rifle instructions.

Move to Shotgun and shoot the four shotgun targets in any order.

The Middle Ones



Ammo: Pistols 10, Rifle 10 Shotgun 4+

Staging: Two pistols loaded with five rounds each and holstered.

Rifle, loaded with 10 rounds, staged on the center table.

Shotgun, with at least four rounds on your person, staged on the center table.

Starting Position: Standing behind the left OR the center table.

Procedure: Shooter will say "In the Middle!" and wait for the beep.

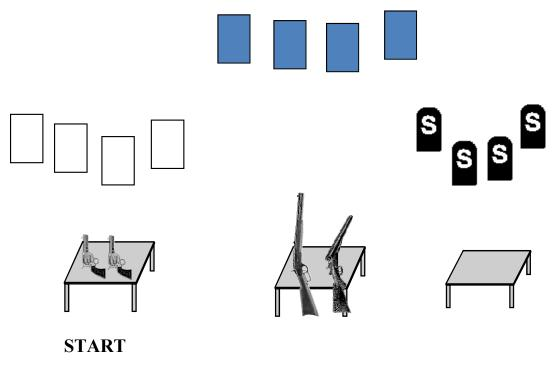
If starting on left, ATB, with at least one foot behind the left table, with pistols, shoot one of the middle targets, then sweep all four. Repeat starting on the other middle target.

Move to center table and with rifle and repeat the instructions for the pistols. Return rifle to the table.

Retrieve Shotgun and engage the shotgun targets. (You may move to right table if you wish.)

If starting on center table, shoot Shotgun, Rifle, then move & shoot pistols.

Where the Camp Fire!



Ammo: Pistols 10, Rifle 10 Shotgun 4+

Staging: Two pistols loaded with five rounds each and holstered.

Rifle, loaded with 10 rounds, staged on the center table.

Shotgun, with at least four rounds on your person, staged on the center table.

Starting Position: Standing behind the center of the left table.

Procedure: Shooter will say "**Light the Camp Fire!**" and wait for the beep. ATB, shoot pistol targets with a Lawrence Welk Sweep, starting either side.

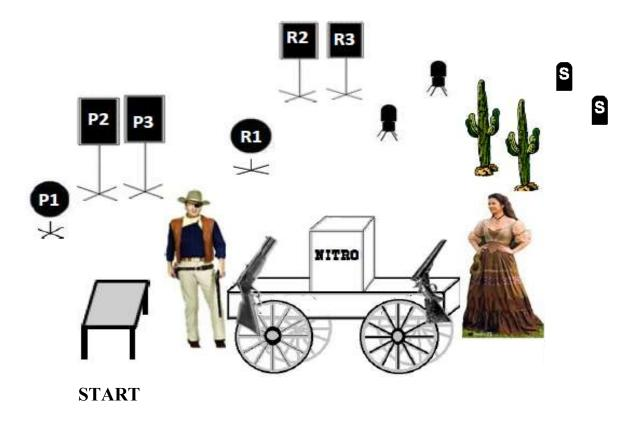
Move to rifle . Repeat pistol instructions.

Step away (at least one step) from the table and engage Shotgun targets any order.

* Lawrence Welk Sweep: 1 on 1st target, 2 on 2nd target, 3 on 3rd target & 4 on the 4th target

Happy New Year

How's This Year Work?



Ammo: Pistols 10, Rifle 10 Shotgun 4+

Staging: Pistols holstered, Rifle on left end of wagon,

Shotgun on right end of wagon.

Start: With both hands at low surrender,

Standing behind the left table.

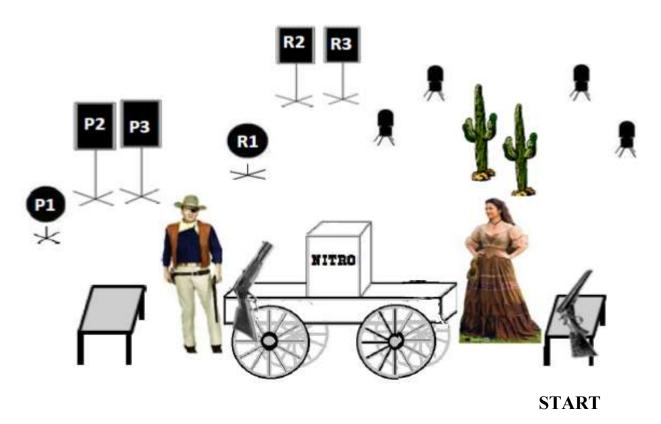
Procedure: When ready say "Ain't that the way it works?"

With pistols, shooting from the left side of Rooster, shoot the pistol targets in a 1-2-3-2-3 sweep beginning on the left target and THEN repeat instructions with the next 5 rounds.

From between Rooster and the Nitro box, shoot the rifle targets as per the pistol instructions.

With shotgun from between the nitro box and Eula, knock down both targets in front of that location. Move to the right of Eula, knock down both targets in front of that location.

The Last of the First



Ammo: Pistols 10, Rifle 10 Shotgun 4+

Staging: Pistols holstered, Rifle on left end of wagon,

Shotgun on right table.

Start: Standing - at least one foot behind right table, posture of choice, not touching gun.

Procedure: When ready, say "Let's Finish This!!!"

Shoot the knockdown targets in any order. From the right of Eula, knock down both targets in front of that location. Move between the nitro box and Eula, knock down both targets in front of that location.

With rifle shoot R1 once, then double-tap targets R2 & R3. Repeat instructions.

Move to left table and with pistols repeat the instructions for the rifle.