


# South River Shootists' June 2015 Match Stages

Provided by Marauder & Crew

## Warm-Up



Ammo: Pistols 10, Rifle 10 Shotgun 4+

**Staging**: Pistols holstered, Rifle & Shotgun staged on right table.

Start: Standing at start location with hands on th ends of your wrists.

Procedure: When ready, say "That's what I said!!!"

With pistols shoot the center once then 2 on each outside target. Repeat.

Mosey to rifle and shoot a Nevada Sweep for 10 rounds.

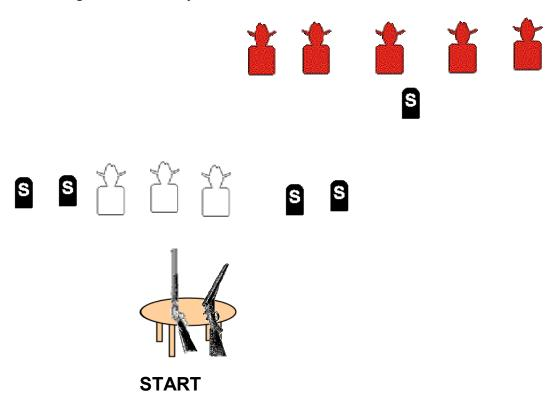
Get shotgun and shoot the four shotgun targets.

### Guarding Pearl Grea's Herd

Yer trailing Pearl Grea's herd to Abilene when you hear about Rustlers coming Pearl Grea's been good to her crew and they fiercely defend her brand.

Since her pards are out west, Yer fillin' in.

While setting with the cook you see them comin".



Ammo: Rounds: Pistols 10, Rifle 9 + 1, Shotgun 4+

**Staging**: Pistols holstered, Rifle and shotgun staged on table.

Start: Standing behind left table.

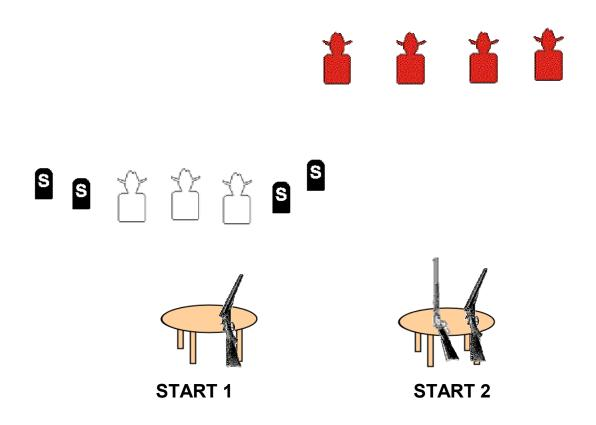
Procedure: When ready, say "Yer not getting Sweet Pearl Grea's Herd!!!"

At beep, with pistols, do two Nevada sweeps on the three pistol targets.

Pick up Rifle and Nevada Sweep Rifle targets. Reload and shoot the knockdown target. Finish with shotgun by taking out the last four varmints. If needed, you may also shoot the rifle knockdown.

#### Problem at the Cantina

Some Riff Raff are making threats about Pearl Grea and her new Cantina. You call them on it and they start a running fight.



Ammo: Pistols 10, Rifle 10 Shotgun 4+

**Staging**: Pistols holstered, Rifle staged on right table. Shotgun staged on a table.

Start: Standing at either start location. One hand pointing at first target.

Procedure: When ready, say "Here's for Delightful Pearl Grea!!!"

Shooters choice of gun sequence but must end with pistol or shotgun.

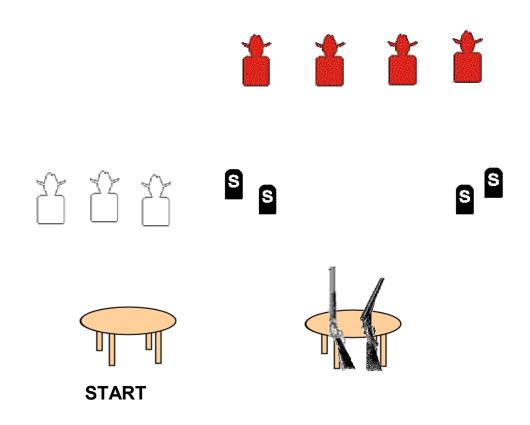
Pistols are each shoot "5 on 3" (each target must be hit at least once).

Rifle - 2 on each outside target and 3 on each inside target. Sequence of your choice.

Use shotgun for four shotgun targets.

## Home on the Range

Finally you are back at the ranch, but some of the gang follows you home.



**Ammo:** Pistols 10, Rifle 10 Shotgun 4+

**Staging**: Pistols holstered, Rifle & Shotgun staged on right table.

**Start**: Standing at start location with hands on hat brim.

Procedure: When ready, say "It's Time for Pearl Grea's Supper!!!"

With pistols shoot 2 - 1 - 2, then repeat in the same direction as you did.

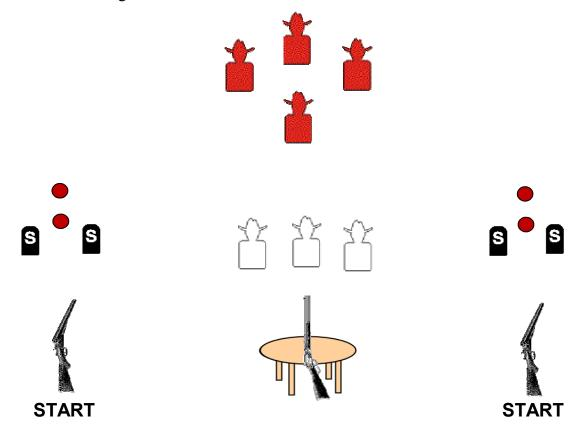
Run to rifle and shoot a Nevada Sweep for 10 rounds - double-tapping the end targets..

Get shotgun and shoot the four shotgun targets.

#### Ambush on the Train

The Cowboys are waiting at the station to ambush Wyatt.

But Wyatt surprised them by shooting Stillwell and sends Ike Clanton back with his tail between his legs.



Ammo: Pistols 10, Rifle 9 Shotgun 4+

**Staging**: Pistols holstered, Rifle staged on center table. Shotgun held in both hands.

**Start**: Standing at either start location. On command, load one or two in shotgun.

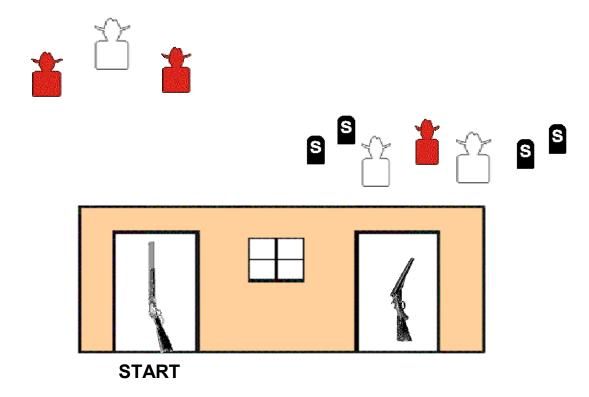
Procedure: Shoot one clay target, then point gun at other target and say, "You tell them I'm coming and Hell's coming with me!!!"

R.O. will give a Standby and a beep. Engage the other 3 shotgun targets. Stage shotgun on center table.

Pick up Rifle and shoot rifle targets in a clockwise sweep with 9 rounds.

With pistols shoot the pistol targets with two 1 - 3 - 1 sweeps.

Back in town after the Dance.



Ammo: Pistols 10, Rifle 10 Shotgun 4+

**Staging:** Rifle on table in left door and shotgun on table in right door.

Pistols holstered.

**Start**: Standing in left doorway.

Procedure: Say, "That was a lovely dance, Sweet Heart!"

ATB, with rifle do a continuous Nevada sweep, double taping the center target each time.

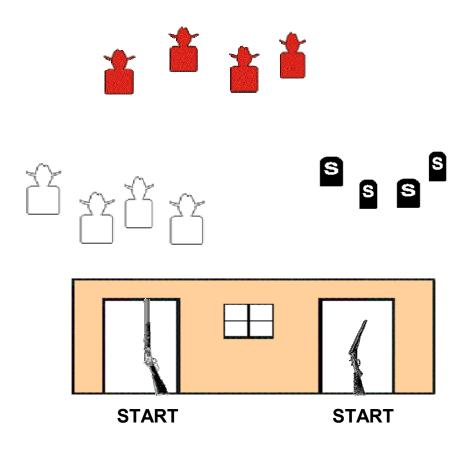
Move to right door and shoot shotgun targets.

With pistols, shoot the same instructions as for the rifle.

#### You call THIS Hot?!

The gang is setting around comparing hot weather stories. Just about when they are ready to break up, they see a gang trying to sneak up on them to rob them.

Things are about to get REALLY hot!



Ammo: Pistols 10, Rifle 10 Shotgun 4+

**Staging:** Rifle on Left table and shotgun on right. Pistols holstered.

Start: Standing in Left or Right door. Hands on door frame at shoulder height.

Procedure: Say, "You call this HOT?"

If starting on right - Get shotgun, and shoot shotgun targets.

Move to rifle and triple tap outside targets and double tap inside targets - any order.

Shoot pistols using the rifle instructions.

If starting on left, shoot pistols, rifle, then shotgun.