

South River Shootists' April 2015 Match Stages

Provided by Marauder & Crew



Staging: Rifle loaded with 10 rounds, staged at POS 1. Shotgun open and empty, staged at POS 1. Pistols loaded with 5 rounds each, holstered.

Start: Standing at POS 1.

Procedure: Say, "I surrender!!"

Shooter starts at POS 1, in Texas surrender.

ATB as needed engage the 8 pistols/rifle targets in a 1-2-2-5-5-2-2-1 sequence,

(i.e., 1st pistol 1,2,2,3,3; rifle 4,4,4,4,5,5,5,5,5; 2nd pistol 6,6,7,7,8).

Pick up shotgun and move to either POS 2 or POS 3 and knockdown the 2 shotgun targets, any order.

Move to the other POS and knockdown the 2 remaining shotgun targets, any order.

*Pistols may be either restaged on the table or holstered, shooter's choice.

Stage 1 of 6 Stages



Staging: Pistols holstered. Rifle on left table. Shotgun on center table.

Start: Standing behind left table.

Procedure: Say, "What's this Indiana Stuff!"

ATB engage the 3 rifle targets in two separate Reverse Indiana sweeps: sweep from either direction then two on the center target (i.e., 1,2,3,2,2,1,2,3,2,2), make rifle safe.

Move to POS 2 and knockdown the 4 shotgun targets, any order, knockdowns may be made up at anytime, make shotgun safe.

Move to POS 3 and engage the 3 pistol targets in two separate Reverse Indiana sweeps: sweep from either direction then two on the center target (i.e.,1,2,3,2,2).

Note: Must have at least one foot behind table.



Staging: Rifle on cactus, shotgun on left table. Pistols holstered.

Start: Standing beside cactus. Hands on hat.

Procedure: Say, "A Sticky situation!"


ATB engage the 2 rifle targets in an alternating progressive sweep (1 on 1, 2 on 2, 3 on 1, 4 on 2); make rifle safe on cactus.

Shooter's choice for which is next; shotgun or pistols.

From POS 2 knockdown the 4 shotgun targets, any order, knockdowns may be made up at anytime, make shotgun safe.

From POS 3 engage the 2 pistol targets in an alternating progressive sweep

Stage 8 of 6 Stages



Staging: Rifle on center table. Shotgun on an end table. Pistols holstered.

Start: Standing behind table at POS 1 or POS 5. Hands on holstered pistols.

Procedure: Say, "This is My Side!"

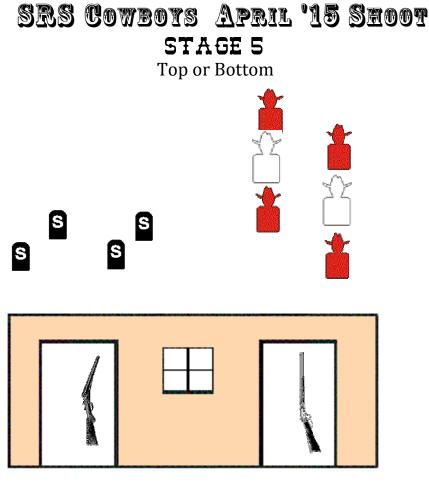
Shooter may shoot from the left or from the right side.

Shooter starts at POS 1 or 5 with hands on pistol. ATB engage the pistol targets at least 3 times each.

Pick up shotgun and move to next POS and knockdown the 2 shotgun targets, any order, make shotgun safe at POS 3. From POS 3 engage the 4 rifle targets at least 3 times each, make rifle safe.

Pick up shotgun and move to POS 2/4 and knockdown the 2 remaining shotgun targets, any order. Knockdowns must be made up at their respective POS.

Stage 4 of 6 Stages





Staging: Rifle in right door and shotgun in left door. Pistols holstered.

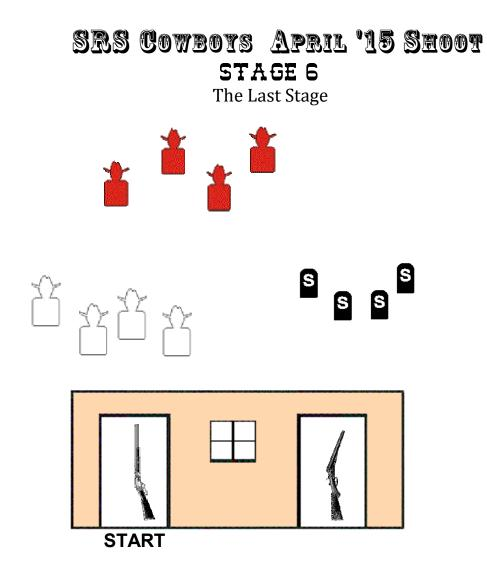
Start: Standing in left doorway.

Procedure: Say, "Bottom to Top!" OR "Top to Bottom"

ATB with shotgun shoot the knockdowns.

Move to rifle and engage the 3 rifle targets in a Nevada sweep starting on either end, double tapping the center target every time it's crossed (i.e., 1,2,2,3,2,2,1,2,2,3), rifle on table.

Engage the 3 pistol targets in a Nevada sweep starting on either end, double tapping the center target every time it's crossed (i.e., 1st 5 shots 1,2,2,3,2 and second 5 shots 2,1,2,2,3).



Staging: Rifle on Left table and shotgun on right. Pistols holstered.

Start: Standing at Left doorway. One hand pointing at target.

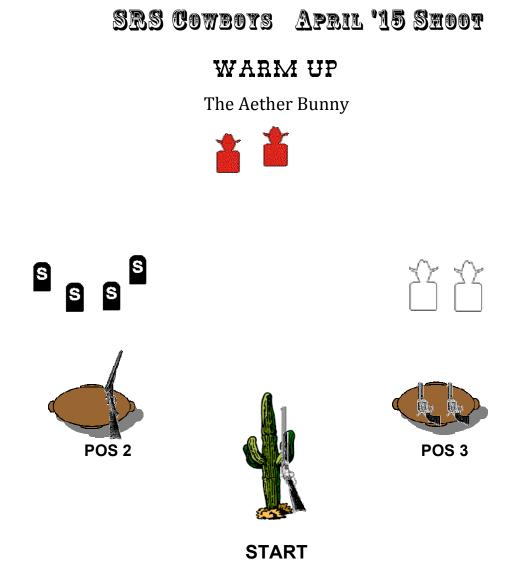
Procedure: Say, "The stage just left!"

ATB Shoot pistols shoot outside targets 3 times each and inner targets twice each. - any order.

With rifle and shoot outside targets 3 times each and inner targets twice each. - any order.

Get shotgun, and shoot shotgun targets.

Stage 6 of 6 Stages



Staging: Rifle on cactus, shotgun on left table. Pistols holstered.

Start: Standing beside cactus. Hands on hat.

Procedure: Say, "What Aether Bunny?!"

ATB engage the 2 rifle targets 1 on the first and one on the second, then 4 on the first, and 4 on second.; make rifle safe on cactus.

Shooter's choice for which is next; shotgun or pistols.

From POS 2 knockdown the 4 shotgun targets, any order, poppers may be made up at anytime, make shotgun safe.

From POS 3 engage the 2 pistol targets according to rifle instructions.

Warm UP Side Match