

Merry Christmas Happy New Year Peace and good will to all

December 2013 Monthly Match Stages

Provided by Man from Little River

Stage 1 Bay 1 December 2013


Two Revolvers and 10 Cartridges, Rifle and 10 Cartridges, Shotgun and 4 + Shells

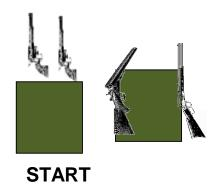
The SRS Ranch is making ready for the Christmas Holiday

Starting Position: Standing behind the left table with hands flat on table.

Staging: Two pistols loaded with five rounds each and holstered. Rifle, loaded with 10 rounds, and Shotgun, with at least four rounds on your person, both staged on the right table

Procedure: Shooter will say "**IT'S THE HOLIDAY SEASON**" or indicate ready and wait for the beep. ATB, with first pistol engage the targets in a sweep from either direction. Repeat instructions with second pistol. Move to right table and with rifle engage targets in a double tap sweep from either direction, retrieve shotgun and engage shotgun targets until down.





Stage 2 Bay 2 December 2013

Two Revolvers and 10 Cartridges, Rifle and 10 Cartridges, Shotgun and 4 + Shells

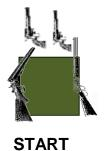
The Festive feeling is spreading thru out the area.

Starting Position: Standing with at least one foot behind the table

Staging: Two pistols loaded with five rounds each and holstered. Rifle, loaded with 10 rounds, and Shotgun, with at least four rounds on your person, both staged on the table.

Procedure: Shooter will say "**Ho-Ho**" or indicate ready and wait for the beep. ATB, with first pistol engage the targets in a Nevada sweep from either direction. Repeat instructions with second pistol. Holster. Retrieve rifle and engage the targets with two Nevada sweeps from either direction. Retrieve shotgun and engage the shotgun targets in any order





Stage 3 Bay 8L December 2013

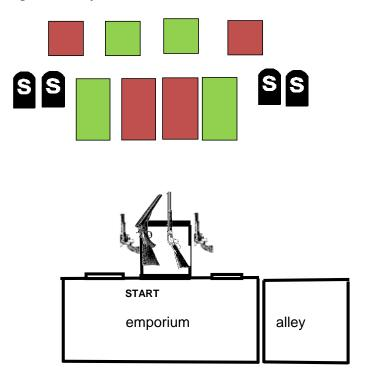
Two Revolvers and 10 Cartridges, Rifle and 10 Cartridges, Shotgun and 4 + Shells

It's Christmas Eve and Joy is in the air and Hearts.

Starting Position: Standing behind table in door way

Staging: Two pistols, loaded with five rounds each and holstered. Rifle, loaded with 10 rounds, and Shotgun, with at least four rounds on your person, both staged in the doorway.

Procedure: Shooter will say "**It's Almost Christmas**" or indicate ready and wait for the beep. ATB, using pistols as needed, engage the pistol targets in a 1-2-3-4 sweep from either direction. Retrieve rifle and engage the rifle targets with and engage the rifle targets in a 1-2-3-4 sweep from either direction. Retrieve shotgun and engage shotgun targets in any order.



Stage 4 Bay 8R December 2013

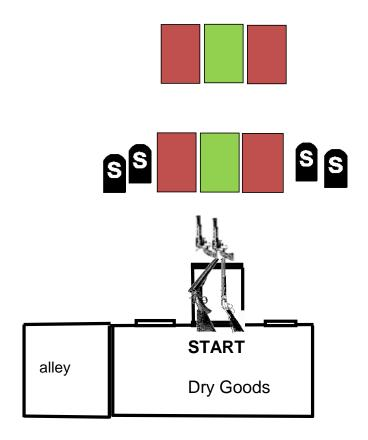
Two Revolvers, 10 Cartridges, Rifle and 10 Cartridges, Shotgun and 4 + Shells

The SRS Ranch celebrates Christmas and the Joy of the Season.

Starting Position: Standing inside the doorway of the Dry Goods Store with rifle in both hands.

Staging: Two pistols loaded with five rounds each and holstered. Rifle, loaded with 10 rounds held in both hands. Shotgun, with at least 4 rounds on your person, staged on the counter inside the Dry Goods door.

Procedure: Shooter will say "**It's Valentine's Day**" or indicate ready and wait for the beep. ATB, engage the rifle targets with two 1-3-1 sweeps from either direction. Make rifle safe. Using pistols as needed engage the pistol targets with two 1-3-1 sweeps from either direction. Holster. Retrieve Shotgun and engage the shotgun targets in any order.



Warm UP Bay 1 December 2013

Two Revolvers and 10 Cartridges, Rifle and 10 Cartridges, Shotgun and 4 + Shells

Christmas Warm Up

Starting Position: Standing behind the left table (NOTE ONLY THE LEFT TABLE USED)

Staging: Two pistols loaded with five rounds each and holstered. Rifle, loaded with 10 rounds, and Shotgun, with at least four rounds on your person, both staged on the LEFT table

Procedure: Shooter will say "CHRISTMAS" or indicate ready and wait for the beep. ATB, with first pistol engage the Green targets with at least one round each from either direction. Repeat instructions with second pistol. With rifle engage Red targets with five rounds each from either direction, retrieve shotgun and engage shotgun targets until down.

